

AcousticDesign[™] Series AD-C.SUB

KEY FEATURES

- Consistent tonal characteristics across the entire AcousticDesign Series for surface, ceiling, and pendant applications
- Refined depth and clarity even at low volume settings
- Mix-and-match capable, any subwoofer with any satellite in the AD Series SUB/SAT line
- Dual voice-coil for improved thermal dissipation and higher output
- Low-saturation and low-loss 70 / 100 V transformers in mono mode
- Snap-fit magnetic grill
- 4x built-in high-pass filtered outputs
- Locking 4-pole Euroblock connectors
- Removable conduit cover plate
- Blemish-free removable logo
- 4x double stepped, long travel dog-ear blind mount system
- Intrinsic Correction[™] voicings available via MP-M Series mixers and the Q-SYS Platform, including CXD-Q Series amplifiers
- Available in black (RAL 9011) or white (RAL 9010)
- Complete EASE, CF2, CAD, & BIM information available online
- UL1480 and UL2043 certified



AcousticDesign[™] Series AD-C.SUB

6.5-inch dual voice coil, small format surface subwoofer

The QSC AD-C.SUB is part of the AcousticDesign[™] Series SUB/SAT loudspeaker line which are ideally suited for background music applications that require refined depth and clarity even at lower volume settings.

The AcousticDesign Series offers integrators a premium quality installed sound solution where performance, consistent coverage, and aesthetics are paramount. Specifically designed to maintain a consistent tonalcharacteristic across the entire family in ceiling, surface, and pendant enclosures, the AcousticDesign Series allows integrators seamless transitions within blended installations.

The AcousticDesign Series SUB/SAT loudspeakers have been specifically designed to be mix-andmatch capable. Any combination of satellites may be paired with any subwoofer in the SUB/SAT line.

The AD-C.SUB features a high quality 6.5-inch weather treated paper cone woofer on a dual voice coil for improved thermal dissipation and higher output within a small form factor.

The accurate frequency response of the AD-C.SUB is maintained even in 70/100 V applications by use of a low-loss, low-saturation 100 W transformer with selectable taps, including 4 Ω bypass, using a rotary selector located under the snap-fit magnetically attached powder coat steel grille.

The AD-C.SUB includes built-in high-pass filtered outputs for connecting up to four AcousticDesign SUB/SAT satellite loudspeakers. This feature greatly reduces system setup, amplifier channel count, and allows for ease of wiring. The inputs and outputs are located behind a removable conduit cover plate with captive screws to prevent loss during installation. All in-thru and outputs are terminated to locking 4-pole Euroblock style connectors capable of 12AWG (2 mm) wire thickness.

To retain their stylish aesthetics, the rugged ABS baffle is further protected by using UV inhibitors that prevent discoloration and by a powder coated steel back can. The magnetic grille features a stick-on logo that can be removed blemish-free for installations where branding is not permitted.

Installers will appreciate the 4x double stepped, long travel dog-ear blind mounting system, which captures from 0 - 2 in of ceiling thickness.

Intrinsic Correction[™] voicings that optimize performance and speed the install process are easily deployed via the MP-M Series music and paging mixers as well as Q-SYS Platform, including CXD-Q Series amplifiers, as part of a complete QSC systems solution.

The AD-C.SUB is available in QSC standard black (RAL 9011) or white (RAL 9010) and may be painted to match any decor.

For your system integration needs, complete EASE, CF2, CAD, and BIM files are available for download at QSC.com.

AD-C.SUB

| LF transducer | 6.5" (165 mm) dual voice-coil weather treated paper cone woofer |
|---|--|
| HF transducer | N / A |
| Effective frequency range ^{1 2 3} | 45 Hz – 150 Hz |
| Rated noise power / voltage ⁵ | 100 W / 20 V (rms) |
| Sensitivity [dB] (rated @1 W, 1 m) ^{3 4 7} | 86 |
| Coverage (-6 dB) (deg) | 250 |
| Directivity index [dB] ^{6 8} | 1.8 |
| Directivity factor ⁹ ⁸ | 1.5 |
| Maximum SPL [dB] (continuous / program / peak) ⁶ | 105 / 108 / 111 |
| Recommended amplifier | 100 W |
| Transformer taps / impedance | Bypass: 4 Ω 100 W (70 V); NA (100 V) Tap: 50 Ω 50 W (70 V); 100 W (100 V) Tap: 100 Ω 25 W (70 V); 50 W (100 V) Tap: 200 Ω 12.5 W (70 V); 25 W (100 V) Tap: 400 Ω |
| Connectors | Mono input: 4-pole Euroblock with thru output Hi-pass mono output: 2x 4-pole Euroblock for 4x satellites |
| Enclosure material | ABS baffle on powder coated steel back can |
| Grille material | Powder coated steel |
| Ingress protection | IP-34 |
| Operating environment | Operating environment |
| Operating temperature range | -4 to 122° F (-20 to 50° C) |
| Cutout dimensions | Ø 12 in (Ø 305 mm) |
| Net Weight | 19.2 lb (8.7 kg) |
| Product dimensions (Ø x H) | Ø 13.4 x 10.4 in (Ø 340 x 263 mm) |
| Shipping weight | 11.9 lb / 26.2 kg |
| Shipping dimensions (D x W x H) | 21 x 21 x 15 in (533 x 533 x 381 mm) |
| Included accessories | C-ring and tile rails, rail screws, 3x Euroblock connector, cut-out template, grill |
| Safety agency | UL1480, UL2043, NFPA90, NFPA70 suitable for use in air handling spaces. Transformer UL registered per UL1876, ROHS, CE compliant. Baffle meets UL94-V0 and UL94-5VB flamibility rating; in accordance with IEC60849 / EN60849 systems. |
| Optional accessories | AD-MR8 (pre-install mud ring) |

*As part of QSC's ongoing commitment to product development, specifications are subject to change without notice.

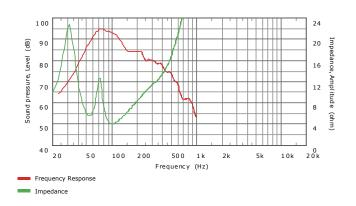
1. -10 dB from rated sensitivity, free space 2. Anechoic chamber, half-space, 4 V, 1 m 3. Reference axis

4. Caculated @ 1 W-1 m from Thiele-Small parameters

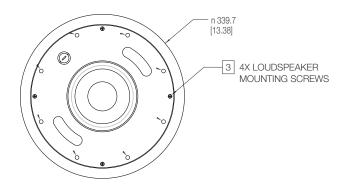
 4. Caculated (a) (W-) in from Thele-shall parameters
5. IEC, 2hrs, 4 ohm nominal, rated noise power [W], rated noise voltage [Vrms]
6. Calculated from rated noise power and sensitivity
7. Reference plane is the plane coincident with the loudspeaker baffle plane. Reference axis is the axis perpendicular to the reference plane and passing through the center of the baffle. Vertical plane is the plane intersecting the reference plane and passing through the center of the baffle. Vertical plane is the plane intersecting the reference plane at a right angle, including the reference axis. 8. Mounted onto IEC baffle, 4 m 9. 50 Hz - 200 Hz

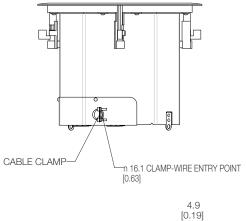
AD-C.SUB

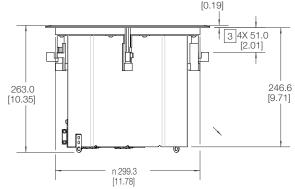
Sound Pressure, Level:



Dimensions:







+1.800.854.4079 | +1.714.754.6175 | WWW.QSYS.COM

© 2025 QSC, LLC all rights reserved. QSC, LLC's trademarks include but are not limited to Q-SYS[™], Q-SYS logo, and all trademarks are listed under www.qsys.com/trademarks, some of which are registered in the U.S. and/or other countries. All other trademarks are the property of their respective owners. 01/09/2025